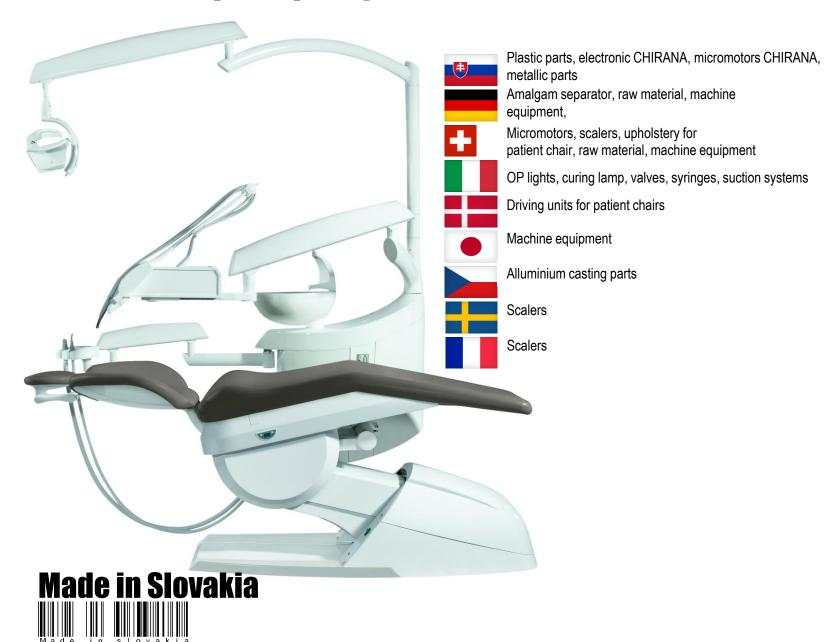
Since 1935 CHIRANA - European quality





Dentist tables

Dentist table 6N





System of instruments tubes leading

Whip system



Hanging system



Control panels

Button-control panel



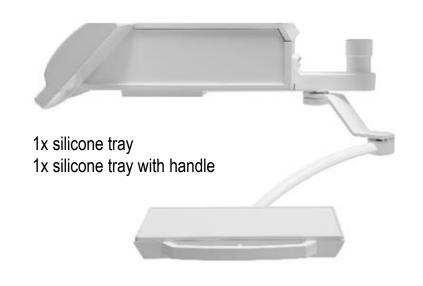
- Spray and power set up
- Light for instrument on/off
- Chip blower function on/off
- Reverse of MM on/off
- Giromatic function on/off
- Mode control (by foot control or manual from keyboard)
- Disinfection programm activation
- Glass filling
- Spittoon rinsing
- Stop function
- OP light switch on/off
- Chair control

Touch-screen control panel – only at 6N/4N dentist table available



- All functions from button-control panel
- Torque of MM adjustment with automatic stop when set torque is exceeded
- Choice of gear ratios of micromotor (only for brushless MM)
- Program selection (only for brushless micromotor)
- Indication for instrument treatment with oil Smiloil

Additional tray under dentist table with side control panel



2x silicone tray
2x silicone tray with handle

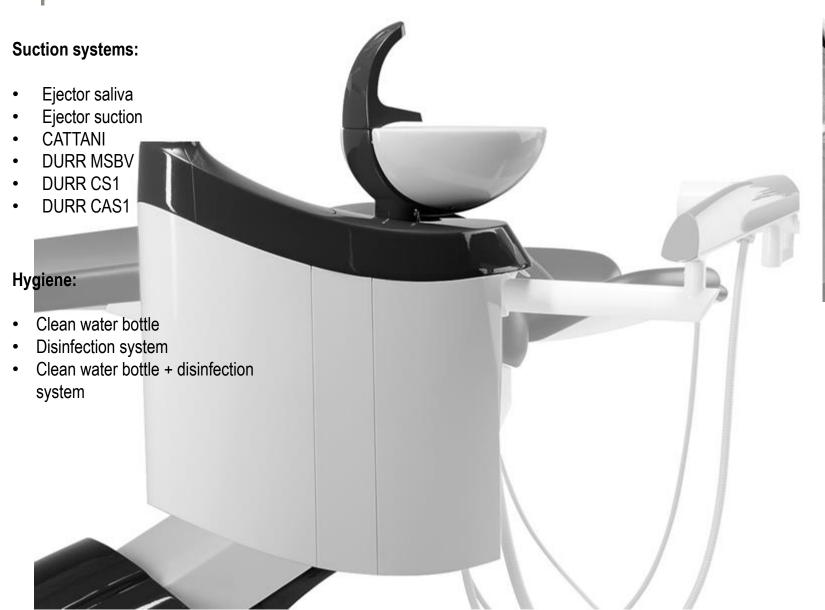




2x stainless tray
2x stainless tray with handle



Spittoon block







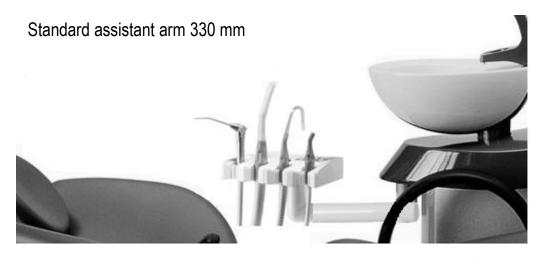









Arms for assistan table








Assistant tables

EASY 2N – two positions





Control panel on assistant table



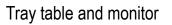
- Glass filling function
- Spittoon rinsing
- Stop function
- OP light switch on/off
- Chair control



Optional accessories on column







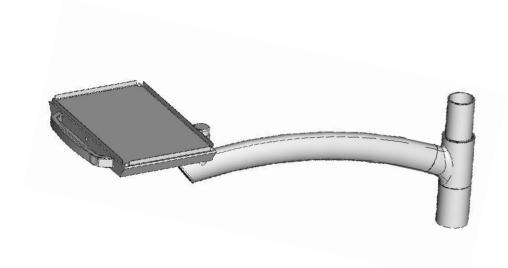


Arms of trays on column

Pantographic arm



Simple arm



Trays on column

Silicone tray

1x silicone tray 1x silicone with handle



1x stainless tray 1x stainless with handle



2x silicone tray

2x silicone tray with handle

2x stainless tray

2x stainless tray with handle



1x or 2x silicone tray with cup holder

1x or 2x silicone tray with flacons holders + flacons holder

1x or 2x stainless tray with cup holder

1x or 2x stainless tray with flacons holders + flacons holder



OP lights

FARO ALYA LED

adjustable light intensity 3,000 - 50,000 lux



Dr LEDadjustable light intensity 3,000 lux – 40,000 lux



FARO MAIA LED

adjustable light intensity 3,000 - 35,000 lux



FARO EDI

adjustable light intensity 8,000 - 25,000 lux



Foot controls

Multifunctional foot pedal

multifunctional turning

foot control (only treatment unit control)

foot switch (only istruments activation)







Patient chair

SK 1-08



